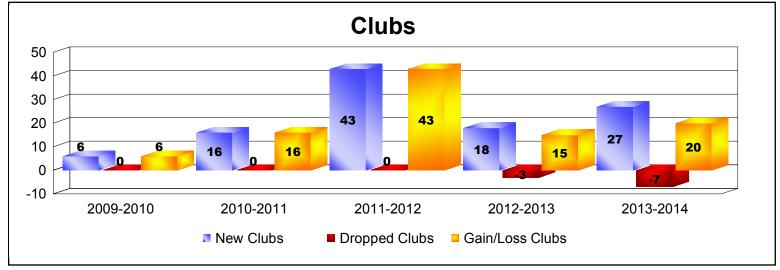
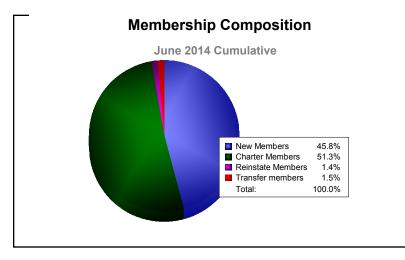
District 386

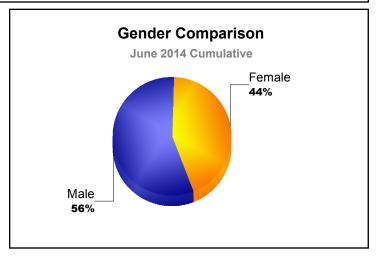
As of June 2014 Cumulative

Year	New Clubs	Dropped Clubs	Gain/ Loss Clubs	New Members	Charter Members	Reinstate Members	Transfer Members	Total Member Added	Total Members Dropped	Gain/ Loss Members
2009-2010	6	0	6	0	232	0	0	232	-11	221
2010-2011	16	0	16	99	393	0	0	492	-7	485
2011-2012	43	0	43	343	946	10	49	1348	-314	1034
2012-2013	18	-3	15	400	488	21	27	936	-433	503
2013-2014	27	-7	20	749	838	23	24	1634	-990	644
Average	22	-2	20	318	579	11	20	928	-351	577









MBR0065 Page 1 of 1 9/2/2014 12:31:24PM